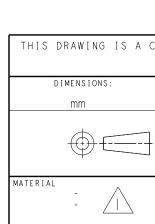


4805 (3/11)



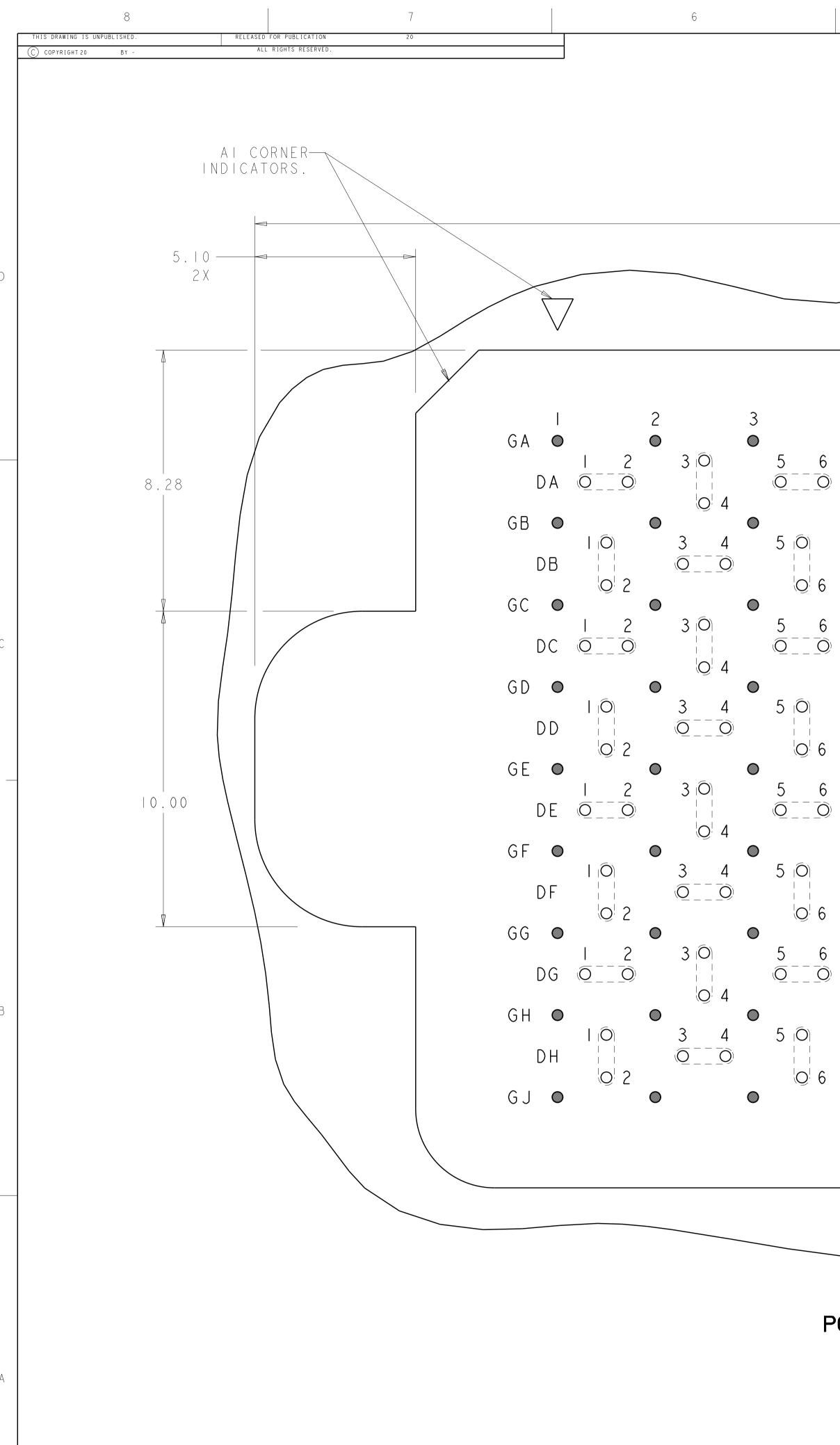
4 $\sqrt{5}$ 6 $\sqrt{7}$

		2					1			
	LOC	DIST				REVISIONS				
	A D	00	Ρ	LTR		DESCRIPTION		DATE	DWN	APVD
				A	INITIAL REVI	SION		I3MAR20I3	-	-
\wedge										
$\langle \rangle$	MATERIAI	_ ·	~							
						SING, ORGANI. IC, FLAMMABII				
	RATING				MUFLASI	IC, FLAMMADII				
	CONTACT			-	ALLOY					
2.							PROD			
					08-2375 R SYSTEM	; BASED ON TI) R D I A	\	
	APPLICA	TION:			CONTROL			,		
	(CENTRA			CE)						
	SEE TE				SPECIFIC	ATION 108-23	75 F	OR		
	TEST SE	QUEN(СE	ς.						
$\sqrt{3}$	ROWS GA	THRU	G	ĴJ	(SHOWN [) ARKENED) ARE	ТҮ	PICA		
	USED AS									
\bigwedge	SPECIEII	ED PO	120	ТТ	ANAL TOI	_ERANCE DEFIN	IES	HOI F	ТС)
<u> </u>								TION		'
						RN TO FIDUCI,				
	OR PCB	DATUN	ИS	SF	IALL BE	DEFINED BY C	USTC) MER.		
$\sqrt{5}$	ARFA RE	SERVE	D	FΟ	R TE COM	NNECTIVITY LC	$G \cap$			
$\overline{6}$						NUMBER (X-XXX		X - X)		
~	AND DAT	E COI	JE	(Y	YVVV).					
$\overline{7}$						ED ON PCB HOL			RN	
						BETWEEN HEAD	er a	ND		
^	RECEPTA	CLE	30	ARL	S.					
8	PLATED ⁻	THROU	Gŀ	H H	OLE REQU	JIREMENTS - S	G I G N .	AL:		
						$ NG = \emptyset 0.420$		0 3		
	COPPER	PLAT	N	G T	HICKNES	$S = 0.038 \pm 0.000$	0 3		\sim	
						E SIZE = \emptyset 0. To the top i				
						THE CONNECTO				
	SIDE.		U I V							
9			\bigcirc I					Γ.		
<u> </u>						JIREMENTS - P ING = ∅0.700				
						$S = 0.038 \pm 0.$		VLJ		
	CALCULA	TEDI	-	NIS	SHED HOL	$E SIZE = \emptyset 0.$	624=	±0.0	51	
	THESE D) M F N S	S L	ONS	APPLY	TO THE TOP I	5.0 m	nm OF		

THE PCB THICKNESS FROM THE CONNECTOR MOUNTING SIDE.

SIZE 2 HOUSING W/ GUIDE POSTS 32 DIFFERENTIAL PAIRS 84 HIGH-DENSITY GRID 193 TOTAL SIGNAL CONTACTS 6 POWER CONTACTS

	0.8	l I mm	MATTE Sn	6 -	222770	6 -
	DIM H	STACK HEIGHT	CONTACT TA PLATING	IL PA	RT NUM	B E R
_	LED DOCUMENT. M. CHK ERANCES UNLESS	HORNING HORNING HORNING	1	TE TE	Connectivi	t y
0 PLC 1 PLC 2 PLC 3 PLC	RWISE SPECIFIED: 		HEADER AS 32/84/6P STRADA ME	SSEMBLY ISA MEZZAI	NINE CONM	IECTOR
4 PLC ANGLES FINISH	±- ± WEIG	4- 3249 SHT	size cage code drawing $A \downarrow 0 0 7 7 9 \bigcirc 2$			RESTRICTED TO
	- Cus	tomer Drawing		scale 2:1	SHEET OF	3 ^{Rev} A



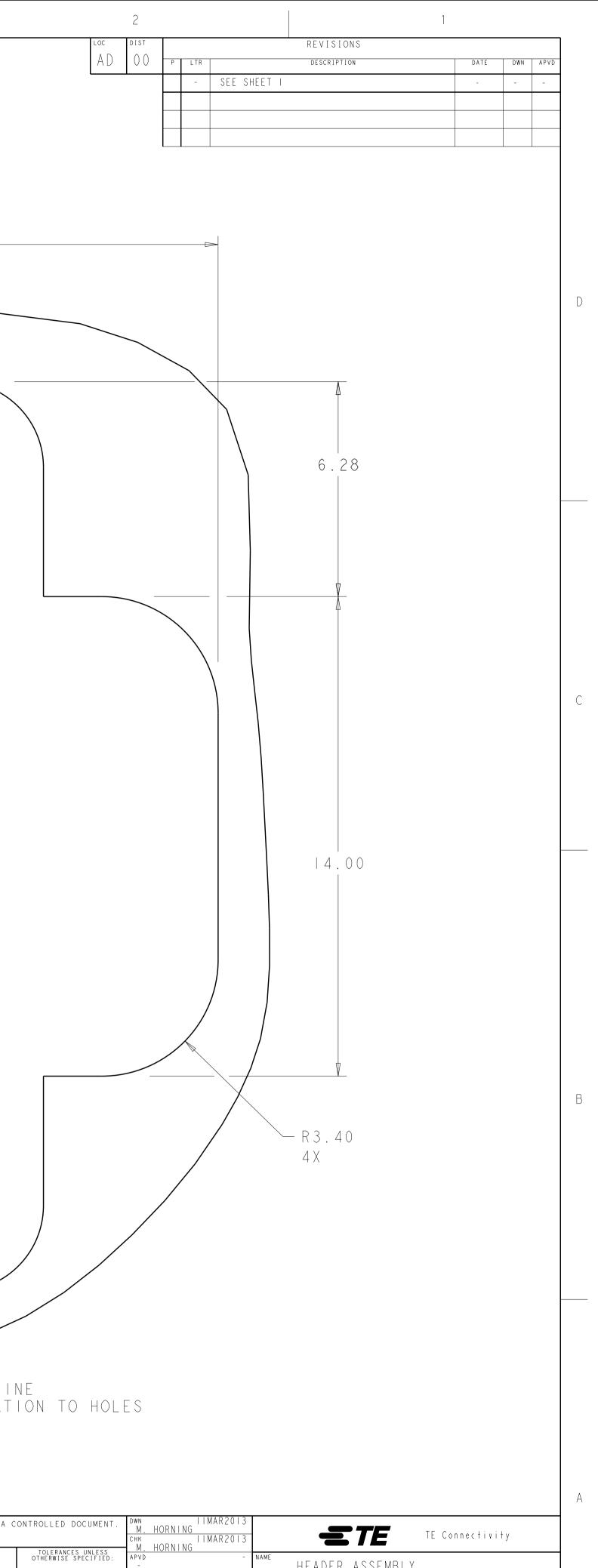
4805 (3/11)

					(50.4	.5) —							
4 ● 5			I Sa O		3 O	4 O	5 O	6 O	DA (2	3	
•	0 8	\bigcirc	SB O	0	0	0		0	PA (\bigcirc	\bigcirc	
	7 8 00)	SC O	0	0	0	0	0					
) • •	7 (Ô)	igodot	SD O	0	0	0	0	0	РВ (\supset	\bigcirc	\bigcirc	
$\hat{\mathcal{D}}$	<u> </u> <u>O</u> 8		se o	0	0	0	0	0					
٢	7 8 00		SF O	0	0	0	0	0	PC (\supset	\bigcirc	\bigcirc	
5 •			SG O	0	0	0	0	0					
6 D)	7 0		SH O	0	0	0	0	0		$\overline{}$	\bigcirc	\bigcirc	
\bigcirc	©! 8 7 8	\bigcirc	SJO	0	0	0	0	0	PD (\bigcirc	\bigcirc	
ò)	sk o	0	0	0	0	0					
6	7 0	•	SL O	0	0	0	0	0	PE (\supset	\bigcirc	\bigcirc	
	0 8	\bigcirc	SM O	0	0	0	0	0					
	7 8 00		SN O	0	0	0	0	0	PF (\supset	\bigcirc	\bigcirc	
) •		\bigcirc	SP O	0	0	0	0	0					
												ATED CON EE SHEET	NECTOR OUTLINE 4 FOR LOCATIO
PCE	B LAYO Shov		FROM	CONN	ECTC			ΓΙΟΝ	3				
			SCA	LE I	2:1								THIS DRAWING IS A CON
													DIMENSIONS: mm 0

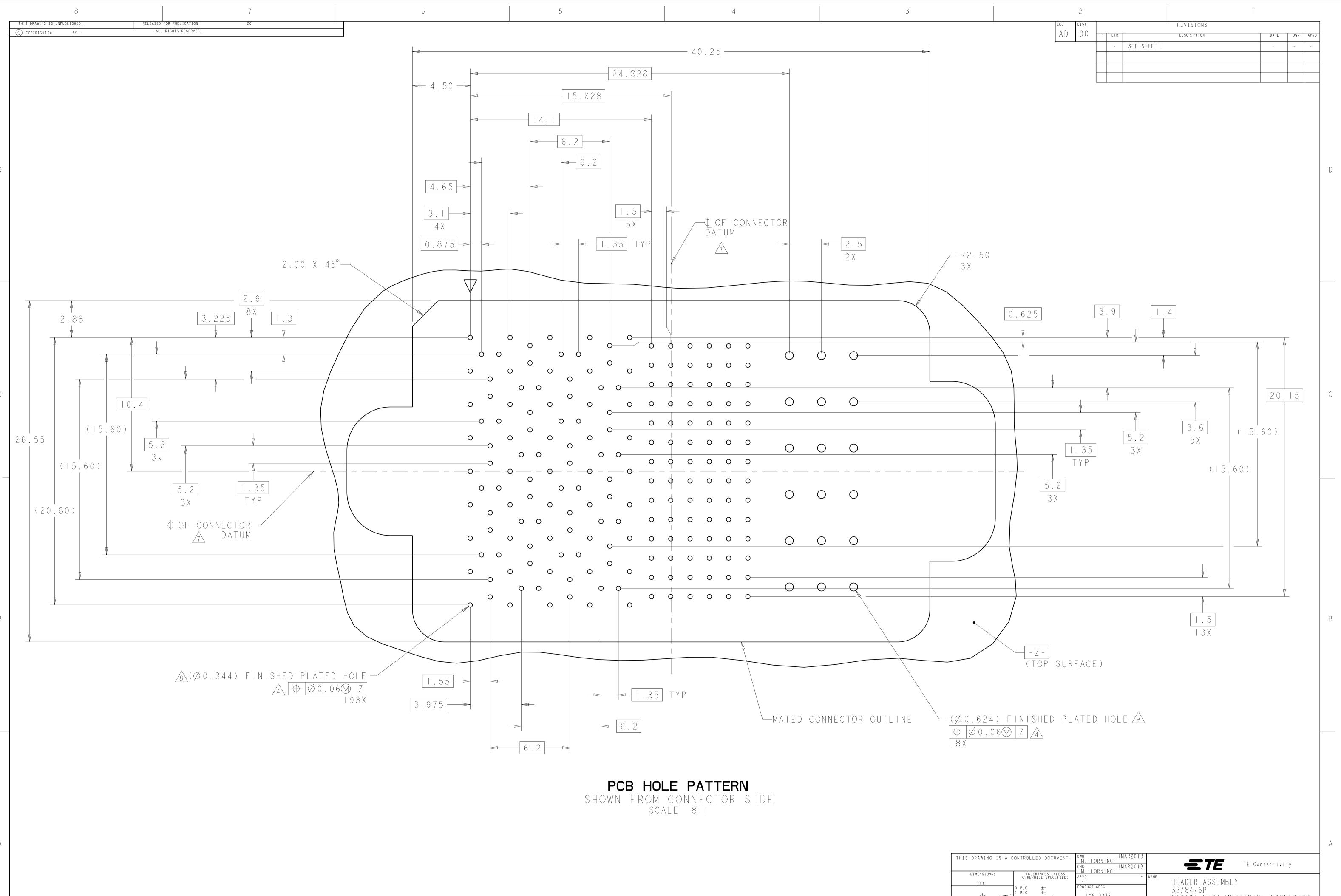
4

5

3



		м. HORNING снк IIMAR2013 М. HORNING	TE Connectivity
	TOLERANCES UNLESS OTHERWISE SPECIFIED:	APVD	NAME HEADER ASSEMBLY
1	0 PLC ±- 1 PLC ±- 2 PLC ±0.13 3 PLC ±0.013	PRODUCT SPEC 108-2375 APPLICATION SPEC	32/84/6P Strada mesa mezzanine connector
,	4 PLC ±- ANGLES ± FINISH	4 - 3249 WEIGHT	SIZE CAGE CODE DRAWING NO RESTRICTED TO $-$
	-	Customer Drawing	SCALE OF SHEET OF REV A
		Customet Drawing	2:1 2 3 A





 $\bigoplus \longleftarrow$

С	ONTROLLED DOCUMENT.	dwn IIMAR20I3 <u>M. HORNING</u> снк IIMAR20I3 M. HORNING	TE Connectivity
	TOLERANCES UNLESS OTHERWISE SPECIFIED:	M. HUKNING APVD - PRODUCT SPEC	HEADER ASSEMBLY
7	0 PLC ±- 1 PLC ±- 2 PLC ±0.13 3 PLC ±0.013	I 08 - 2375 APPLICATION SPEC	32/84/6P Strada mesa mezzanine connector
	4 PLC ±- ANGLES ± FINISH -	4- 3249 WEIGHT	SIZE CAGE CODE DRAWING NO RESTRICTED TO $A \downarrow 00779$ $C = 2227706$ -
	-	Customer Drawing	SCALE 2:1 SHEET 3 3 REV A

D